# Findings From the Initial Child and Family Service Reviews

# 2001 - 2004

#### Number of Cases Reviewed in 52 Reviews

**In-Home:** 

**Foster Care:** 

TOTAL

1092

1477

2569

# Identification of Outcomes Safety Outcomes

1. Children are, first and foremost, protected from abuse and neglect

2. Children are safely maintained in their own homes whenever possible and appropriate

#### **Permanency** Outcomes

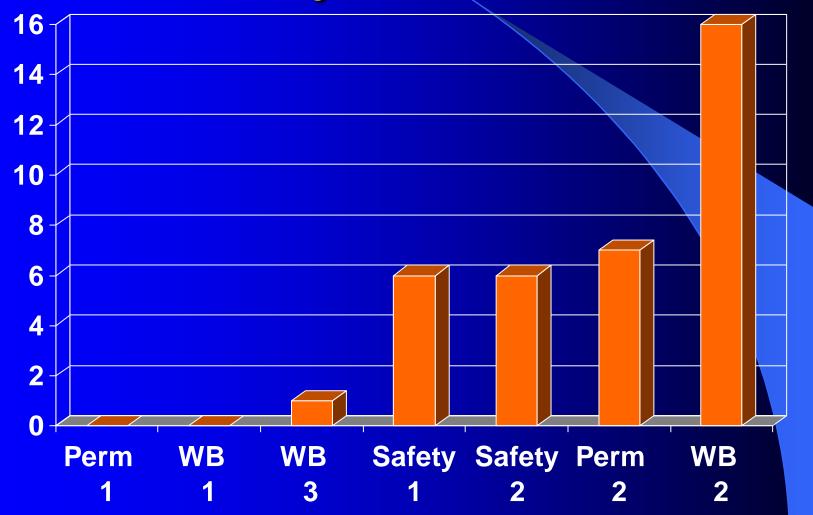
1. Children have permanency and stability in their living arrangements

 The continuity of family relationships and connections is preserved for children

#### Child and Family Well Being Outcomes

- 1. Families have enhanced capacity to provide for their children's needs
- 2. Children receive appropriate services to meet their educational needs
- 3. Children receive adequate services to meet their physical and mental health needs

## States in Substantial Conformity on Outcomes



Range and Median of State Performance with regard to Substantial Conformity with the Seven Outcomes

|              | Low   | Median | <u>High</u>          |
|--------------|-------|--------|----------------------|
| Permanency 1 | 7.1%  | 50.9%  | 92%                  |
| Well Being 1 | 18%   | 60%    | 86%                  |
| Well Being 3 | 51.2% | 69.9%  | 92.1%                |
| Permanency 2 | 37.9% | 77.3%  | 94.3                 |
| Safety 2     | 48%   | 80.8%  | 93. <mark>5</mark> % |
| Well Being 2 | 64.7% | 83%    | 100%                 |
| Safety 1     | 62%   | 85.8%  | 100%                 |

### Strongest and Weakest Outcome Performance Indicators

#### **Strongest Indicators**

**Weakest Indicators** 

- Proximity of placement (49 States)
- 2. Placement with siblings (36 States)
- 3. Foster care re-entry (26 States)

- 1. Needs & Services (1 State)
- 2. Mental health of child (4 States)
- 3. Tie at 5 States each:
  - Child & family involvement
  - Placement stability
  - Permanency goal for child

# Systemic Factors



Strongest and Weakest Systemic Performance Indicators

#### **Strongest Indicators**

Weakest Indicators

- Licensing standards (51 States)
- 2. Criminal background checks (50 States)
- 3. Cross-jurisdictional placements (47 States)

- Developing case plans jointly with parents (6 States)
- Accessibility of services (9 States)
- Diligent recruitment of foster/adoptive homes (21 States)

# Findings Regarding Safety

Common Concerns Regarding Safety Indicators (2002-2004 States – N= 35)

Concern

- Lower risk reports not investigated timely
- Reports on open cases not investigated
- Insufficient risk or safety assessments
- Inconsistent services to protect children at home
- Inconsistent services to address risk, especially in in-home cases
- Inconsistent monitoring of families

Number of States

12

16

22

18

22

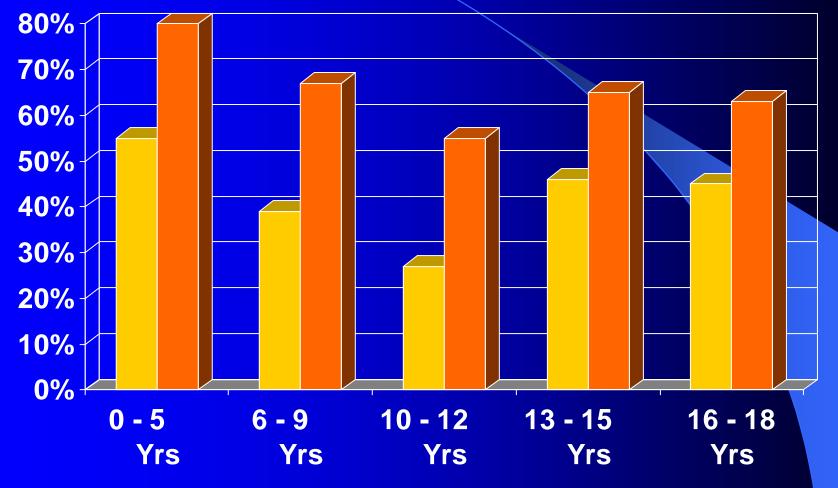
### Associations Between Safety Outcome 2 and other Indicators

Significant associations exist between Safety Outcome 2 and these indicators:



# Findings Regarding Permanency

#### Permanency Achievement by Age (Permanency Outcome 1)



Percentage of cases substantially achieved on Permanency Outcome 1
 Percentage of cases with timely goals established

#### Common Concerns Regarding Establishing Permanency Goals (2002-2004 States – N= 35)

Number of

15

26

 $\mathbf{24}$ 

12

States

#### <u>Concern</u>

- Case goal of LTFC established without considering adoption or guardianship
- Inconsistent concurrent planning efforts
- Maintaining goal of reunification for long time periods without re-evaluating
- Not filing for termination of parental rights timely (from Item 7)

### Relationship of Well-Being to Permanency

#### Positive ratings on

supports . . .

- Services to children, parents, foster parents
- Involvement of parents in case planning
- Caseworker visits with children
- Caseworker visits with parents

Timely achievement of permanency (Outcome P1)

**Substantial** 

achievement on

Preserving children's connections while in foster care (Outcome P2)

Factors Associated with Timely Reunification, Guardianship, and Permanent Relative Placement

The strongest associations with timely reunification guardianship, and permanent relative placement include:

**Caseworker** Visits with Parents Child's Visits with Parents and Siblings in Foster Care Services to Children, Parents, & **Foster Parents** Family/Child Involvement in **Case Planning** ASFA Requirements Regarding **Termination of Parental Rights** Placement Stability

### Factors Associated with Timely Adoption

The strongest associations with timely adoption include:

Needs & Services for Children, Parents, & Foster Parents

Holding timely permanency hearings

Holding timely six-month case reviews

ASFA requirements regarding termination of parental rights

#### Common Concerns Regarding Achieving Adoption (2002-2004 States – N= 35)

#### Concern

#### Number of States

17

12

26

19

- Adoption studies and paperwork not completed timely
- Lengthy TPR appeals process
- Not seeking termination of parental rights timely (from Case Review System)
- Reluctance of courts to terminate parental rights
- Overcrowded court dockets

### Factors Associated with Placement Stability

The strongest associations with placement stability include:

Placement with relatives Services to children, parents, and foster parents Involvement of children and parents in case planning Caseworker contacts with parents (not children) Age of child – most stable are ages 0 - 6 and 16 - 18 - least stable are ages 13 - 15

Common Concerns Regarding Placement Stability (2002-2004 States – N= 35) Concern

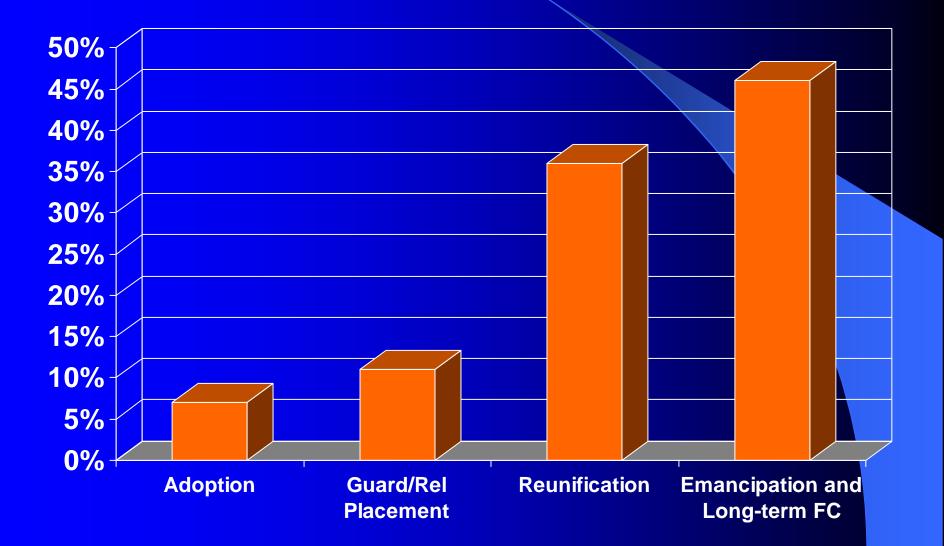
18

21

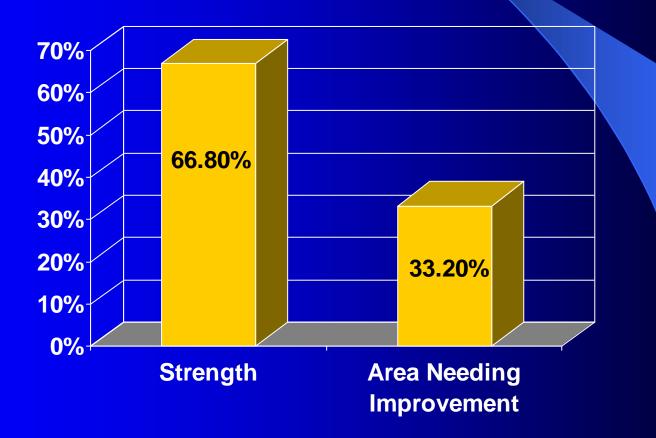
- Frequent use of shelters for initial placements and disruptions
- Few placements for children with disabilities or behavior problems
- Inconsistent support services to foster parents
- Mismatching placements to children's needs

# Findings Regarding Youth in Foster Care

### Permanency Goals for Children Age 13 and Older

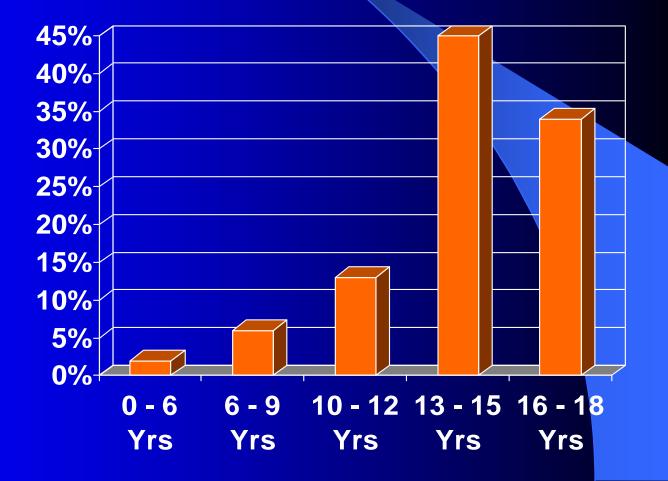


Percentage of Strength Ratings for "Other Permanent Planned Living Arrangement" (Item 10)

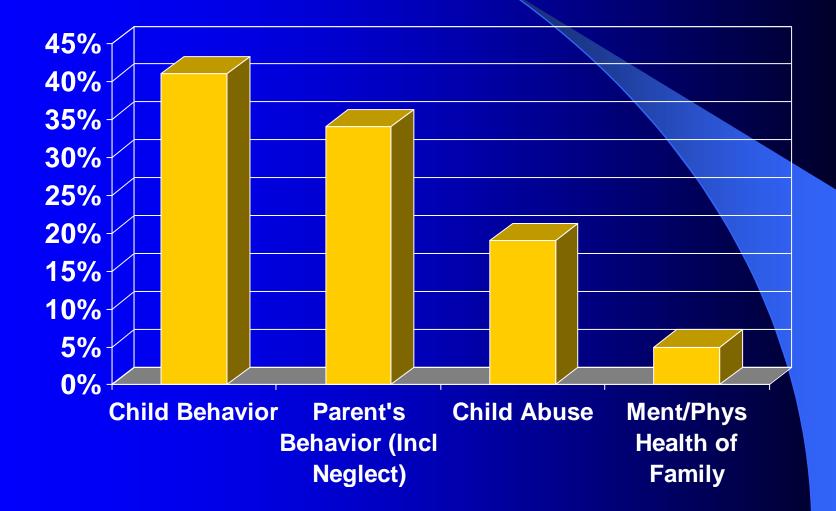


### Ages of Children with Goal of "Other Permanent Planned Living Arrangement" (Item 10)

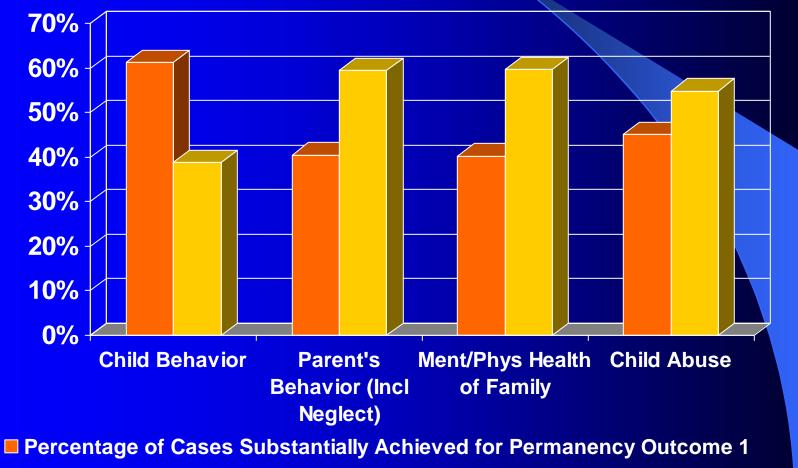
The ages of the **Children** with a goal of "Other Permanent **Planned Living** Arrangement" who were rated for Item 10 include:



### Reasons for Entering Foster Care for Children Age 13 & Older

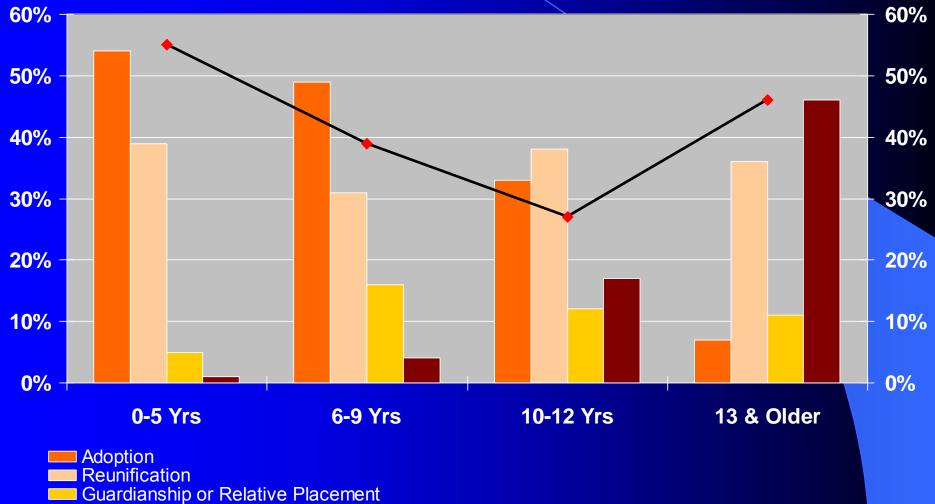


#### Achieving Permanency by Reason for Case Opening (Permanency Outcome 1)



Percentage of Cases Not Substantially Achieved for Permanency Outcome 1

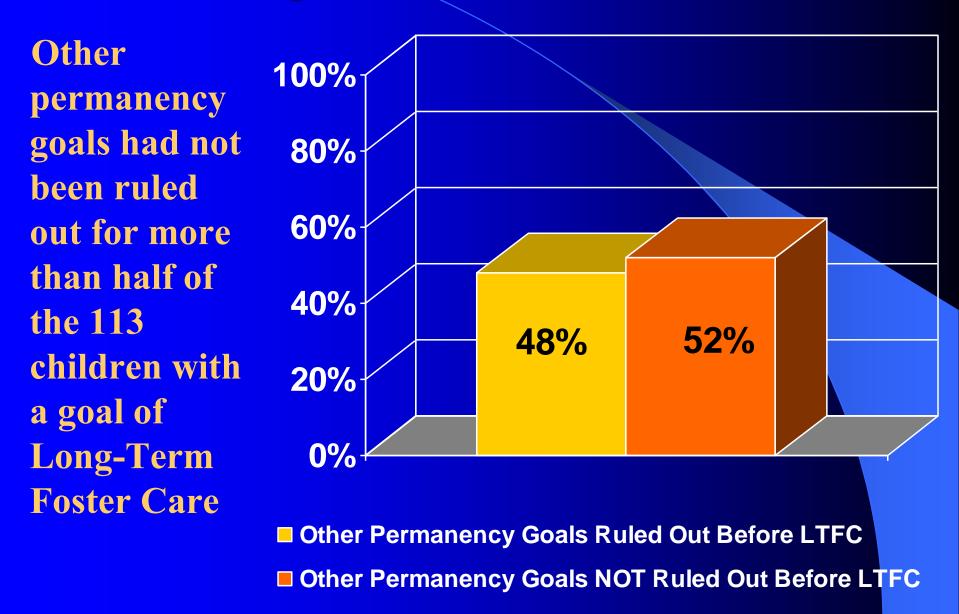
#### Comparison of Permanency Goals to Permanency Achievement by Age



Emancipation & LTFC

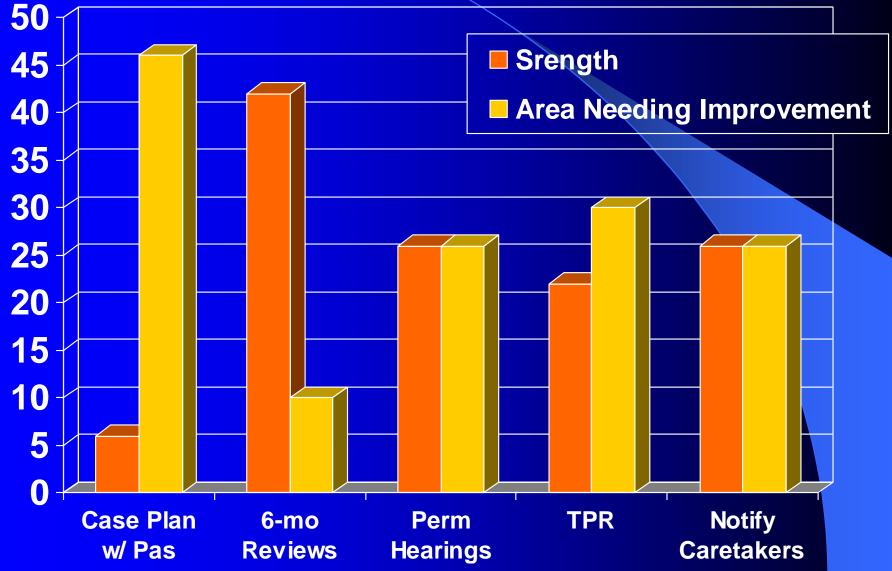
Percentage of Cases Substantially Achieved for Permanency Outcome 1

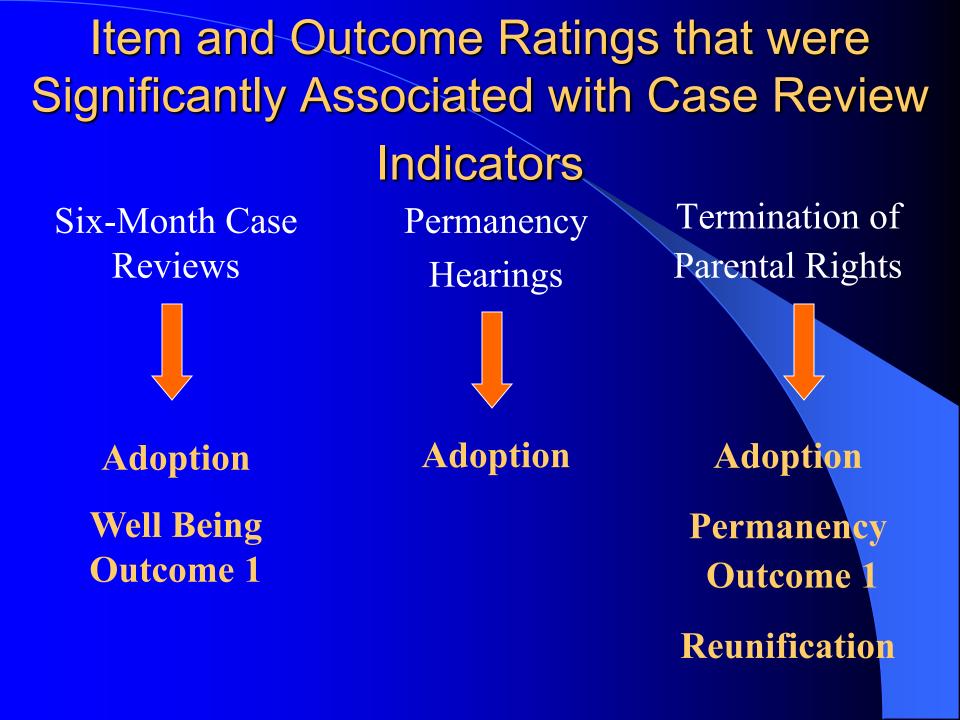
#### Long-Term Foster Care



Findings Regarding Case Review System

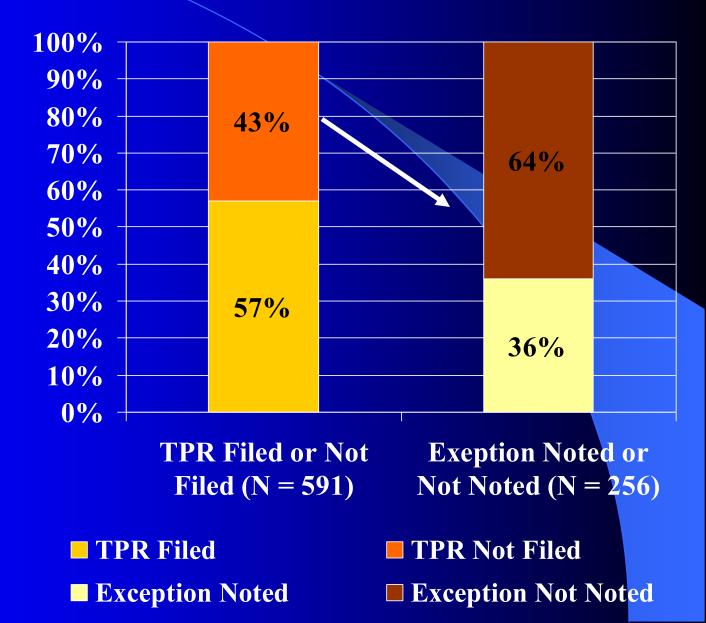
#### States With Positive Ratings for Case Review Indicators





#### **Termination of Parental Rights**

**Of the 965** children in the foster care sample for 2002-2004, 591 had been in foster care for 15 of 22 months.



# Findings Regarding Child & Family Well-Being

### Association with Systemic Factors

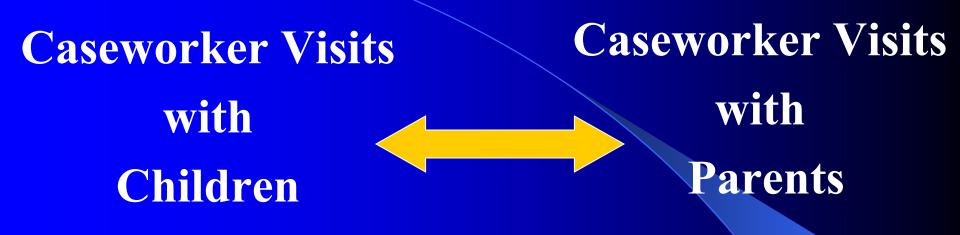
#### Service Array



#### Quality Assurance —

States in substantial conformity with these 2 systemic factors had significantly higher percentages of cases rated substantially achieved for Well Being **Outcome 1 than States** that were not in substantial conformity with these systemic factors.

Well Being: The Importance of Caseworker Visits with Parents and Children



91% of the cases rated as a strength for Caseworker Visits with Parents were also rated as a strength for Caseworker Visits with Children. Strongest Associations Between Visits and Other Indicators

Both Caseworker Visits with Parents and Caseworker Visits with Children were strongly associated with: Risk of harm to children (Item 4)

Needs & Services for children, parents, foster parents (Item 17)

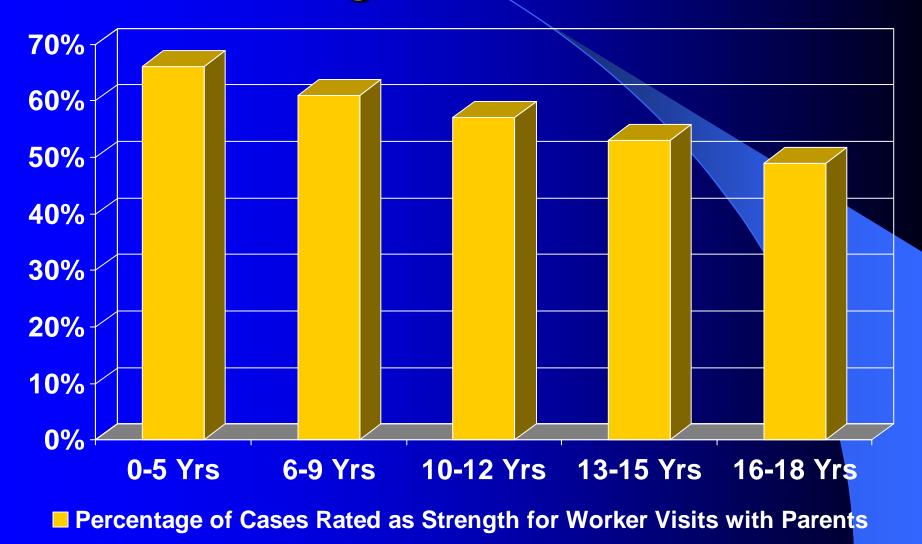
Child and parent involvement in case planning (Item 18)

# Other Significant Associations Between Visits and Indicators

Caseworker Visits with **Parents** and Caseworker Visits with **Children** were also strongly associated with:

Services to protect children at home Safety Outcome 1 Safety Outcome 2 Timely permanency goals **Timely reunification** Child's visits with parents and siblings **Relative placements** Meeting educational needs Meeting physical health needs Meeting mental health needs

## Caseworker Visits with Parents by Age of Child



Common Concerns Regarding Caseworker Visits with Children (2002-2004 States – N= 35)

<u>Concern</u>

Number of States

14

- Insufficient frequency of faceto-face contacts with children to address children's safety and well-being
- Inconsistent focus on issues regarding case plans and goals during contacts with children

Common Concerns Regarding Caseworker Visits with Parents (2002-2004 States – N= 35)

<u>Concern</u>

Number of States

13

14

- Insufficient frequency of face-toface contacts with parents to address children's safety and goal attainment
- Lack of contact with fathers, even when fathers are involved with the family
- Inconsistent focus on case plans and goals during contacts with parents

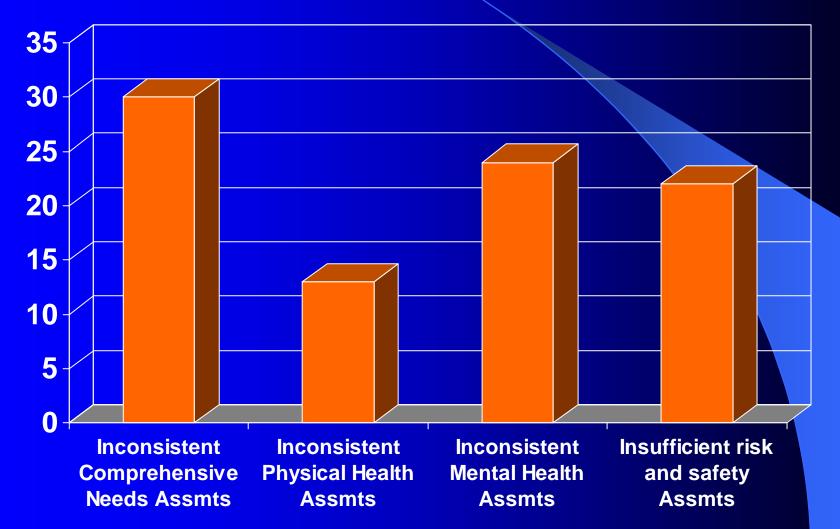
Well Being: The Importance of Assessment

#### **Reviewing for Assessment**

Item 17: Needs and Services of Children, Parents, and Foster Parents

Assessing Needs Providing Services

### Common Assessment Concerns in the 2002-2004 States



Associations Between Case Ratings for Assessment & Service Provision (Item 17) and Other Measures

Case ratings on Assessment of Needs and Provision of Services were found to be associated with the following:

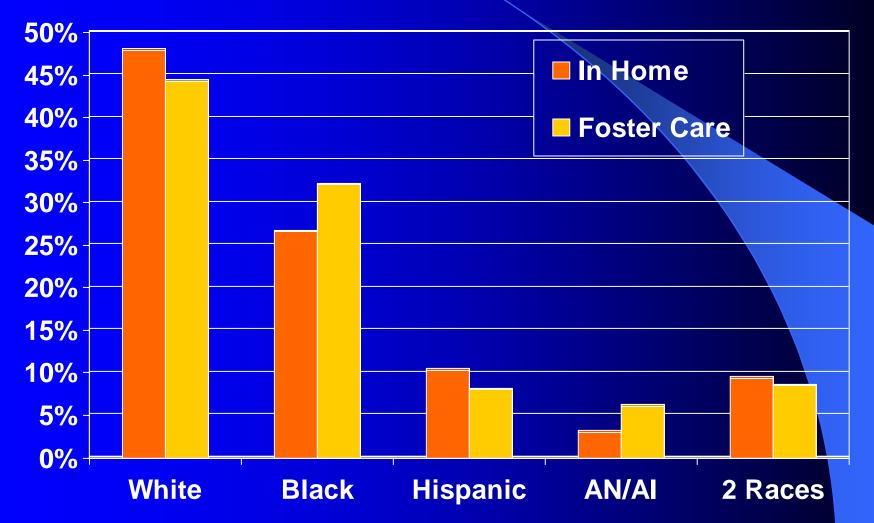
Permanency Outcome 1 Permanency Outcome 2 Safety Outcome 1 Safety Outcome 2 Placement stability Meeting educational needs Meeting physical health needs Meeting mental health needs

# Findings By Race and Ethnicity

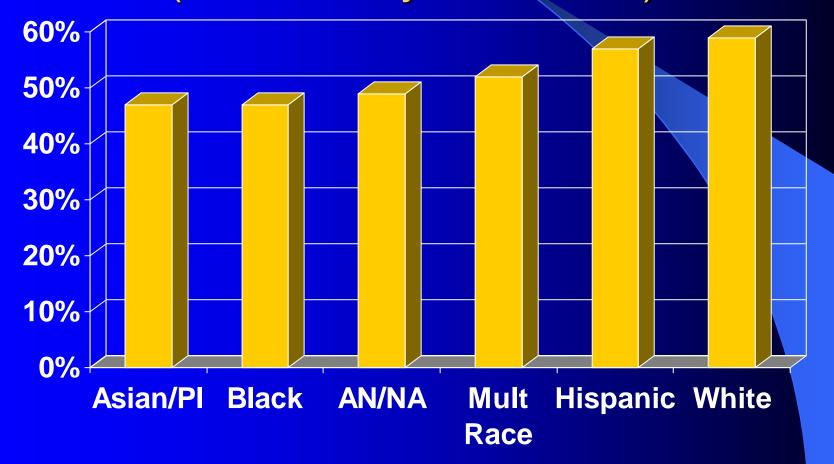
# Race/Ethnicity of Children and Families Reviewed

|                               | Number | Percent |
|-------------------------------|--------|---------|
| White (non-Hispanic)          | 1121   | 43.6    |
| Black (non-Hispanic)          | 729    | 28.4    |
| Hispanic                      | 219    | 8.5     |
| Two or more races             | 217    | 8.4     |
| Alaska Native/American Indian | n 118  | 4.6     |
| Asian/Pacific Islander        | 44     | 1.7     |
| Missing Information           | 121    | 4.7     |

# Race/Ethnicity by Type of Case

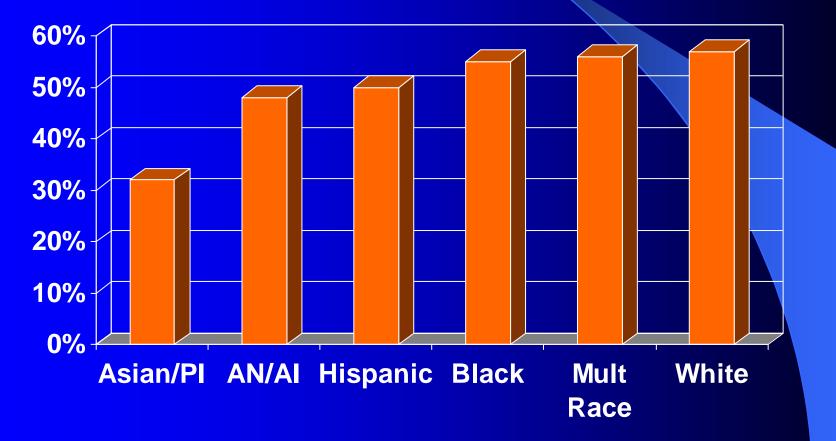


#### Permanency Achievement by Race/Ethnicity (Permanency Outcome 1)



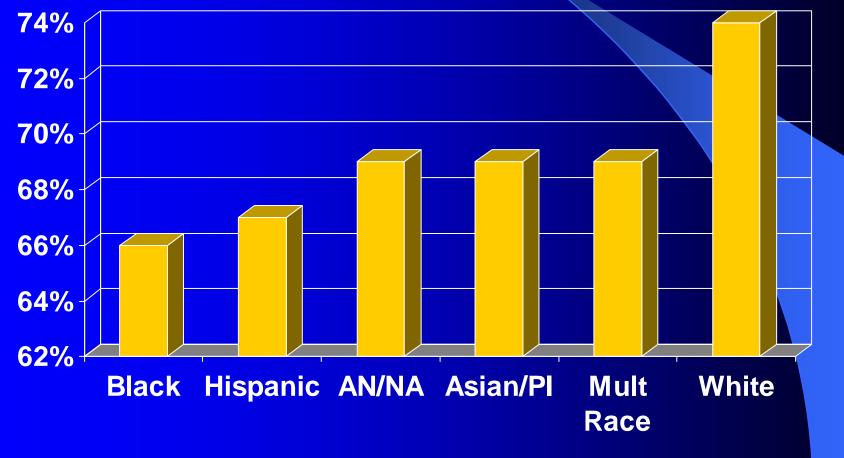
Percentage of Cases Substantially Achieved on Permanency Outcome 1

#### Enhancing Parental Capacity by Race/Ethnicity (Well Being Outcome 1)



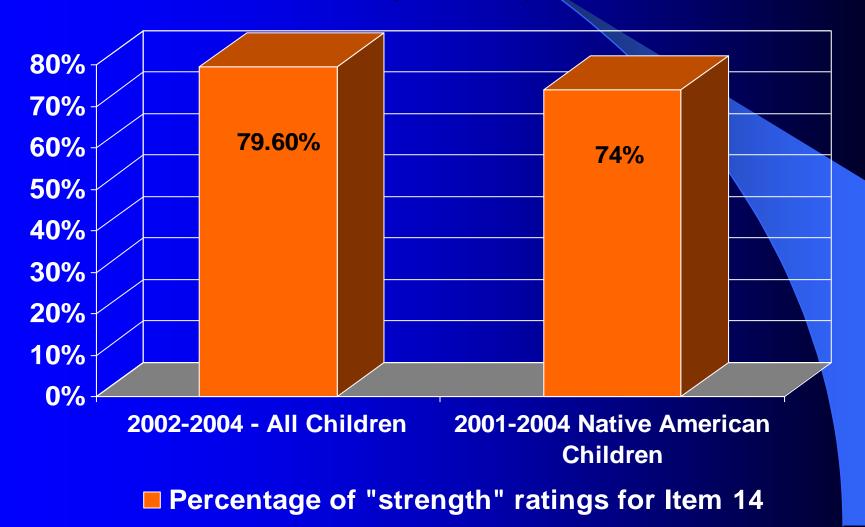
Percentage of Cases Substantially Achieved on Well Being Outcome

#### Meeting Physical & Mental Health Needs by Race/Ethnicity (Well Being Outcome 3)

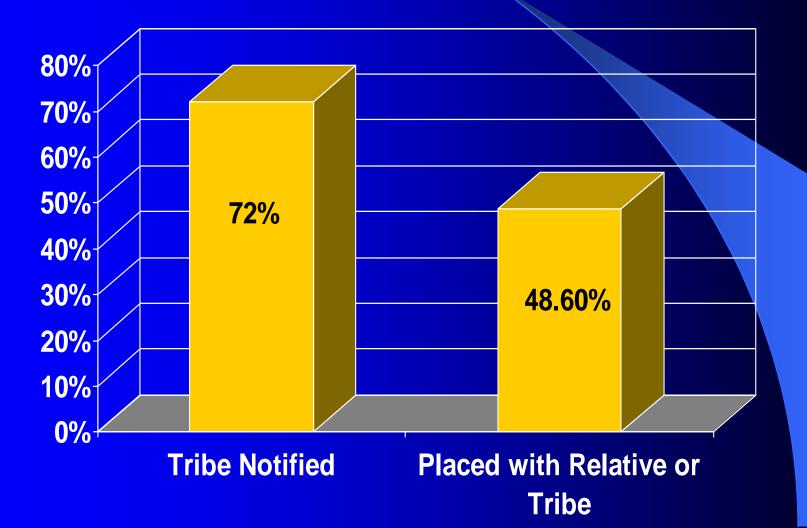


Percentage of Cases Substantially Achieved on Well Being Outcome 3

#### Preserving Connections for Native American Children (Item 14)

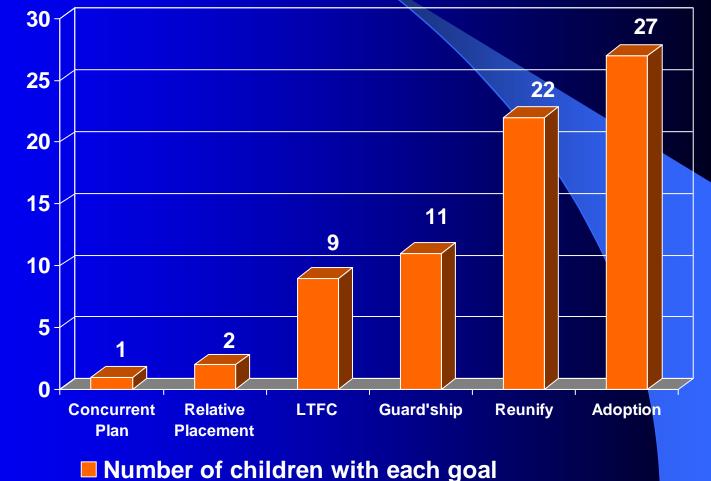


#### Tribal Notification and Placement for Native American Children (N = 72 Children for 2002-2004 Cases)



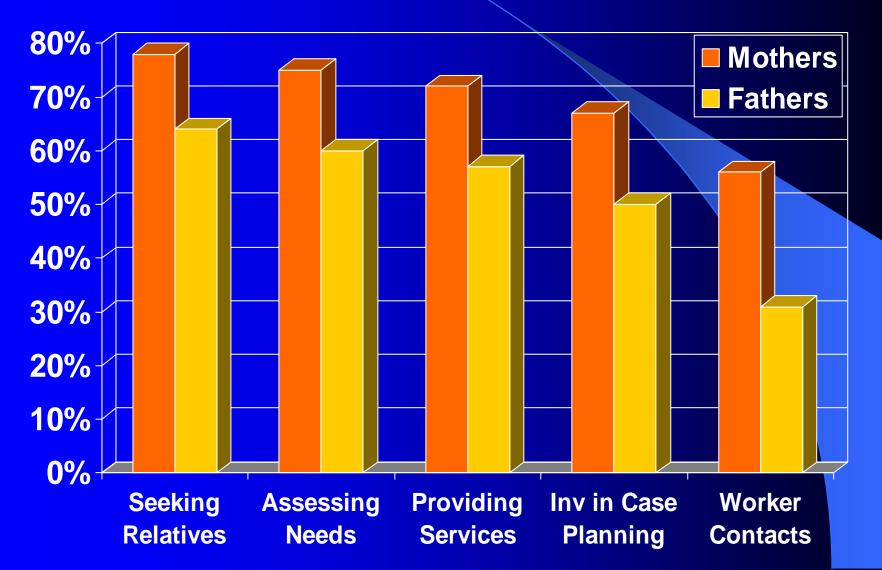
#### Permanency Goals for Native American Children (N = 72 Children for 2002-2004 Cases)

For the 72 Native American children reviewed in 2002-2004, the most common permanency goal was adoption.



Findings Regarding Fathers & Mothers

## Significant Differences in Serving Fathers & Mothers



# Findings Regarding Urban & Non-Urban Sites

Comparison of Largest Metropolitan Areas to Other State Review Sites

> **No Significant Differences**

• Safety Outcome 1

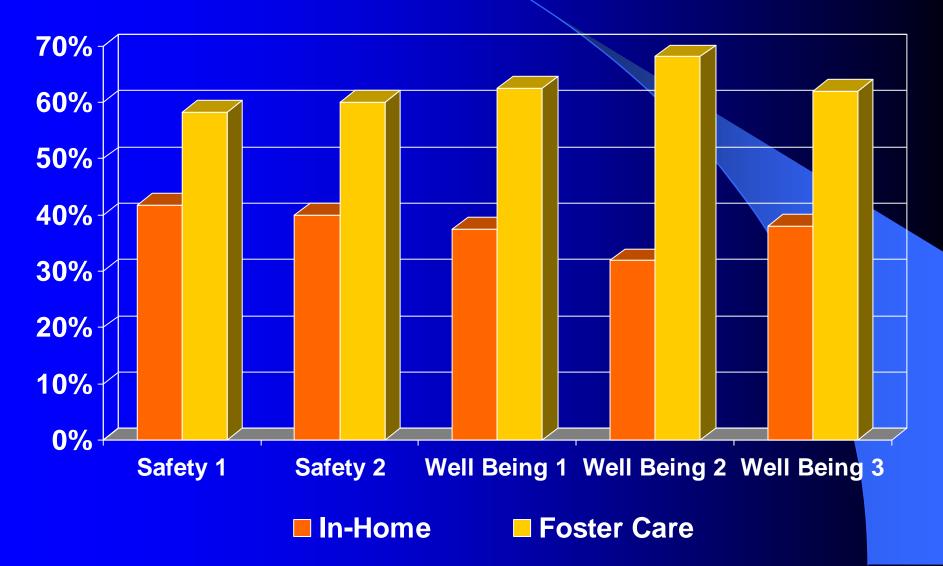
- Safety Outcome 2
- Permanency Outcome 1
- Permanency Outcome 2
- Well Being Outcome 2

<u>Significant</u> Differences

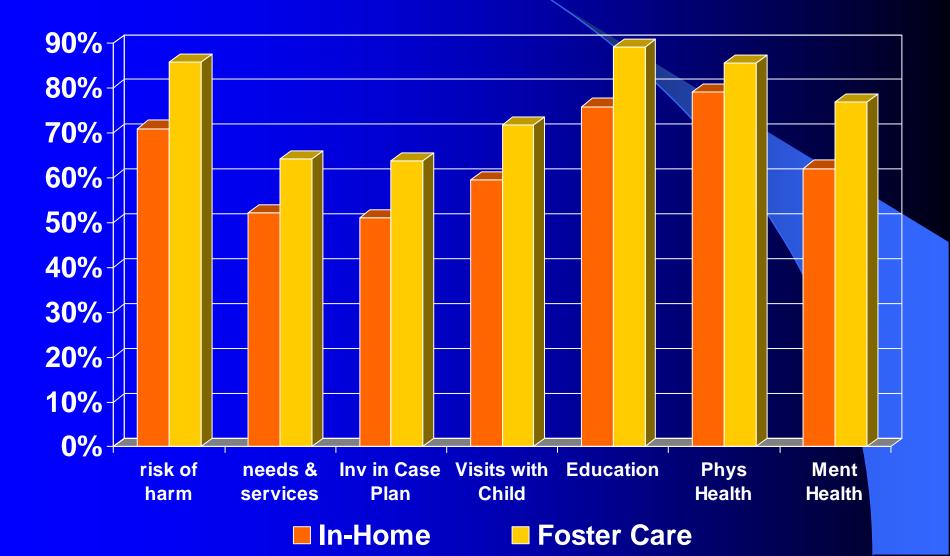
Well Being Outcome 1
Well Being Outcome 3

# Findings Regarding In-Home and Foster Care Cases

# In-Home and Foster Care Differences on the Outcomes



# In-Home and Foster Care Differences on the Indicators



# Summary of Findings

# Summary of Major Findings New Information

- Importance of caseworker visits with parents
- Refinement of relationships between individual Case Review items and outcomes
- Racial/ethnic differences in goal achievement
- Differences in urban vs. non-urban sites

- Insights into stability of foster care placements
- Insights into the importance of assessment
- Permanency achievement by youth in foster care
- Needs & Services of Children, Parents, Foster Parents is weakest indicator (not adoption)

# Summary of Major Findings Affirmed Information

- Importance of caseworker visits with children
- Differences in services to in-home cases and foster care cases
- Differences in services to fathers and services to mothers

- Permanency 1 and Well Being 1 are still the weakest performing outcomes
- Overrepresentation of children of color in foster care cases vs. in-home cases
- Implications for improved casework practice

#### Children's Bureau Website

www.acf.hhs.gov/programs/cb