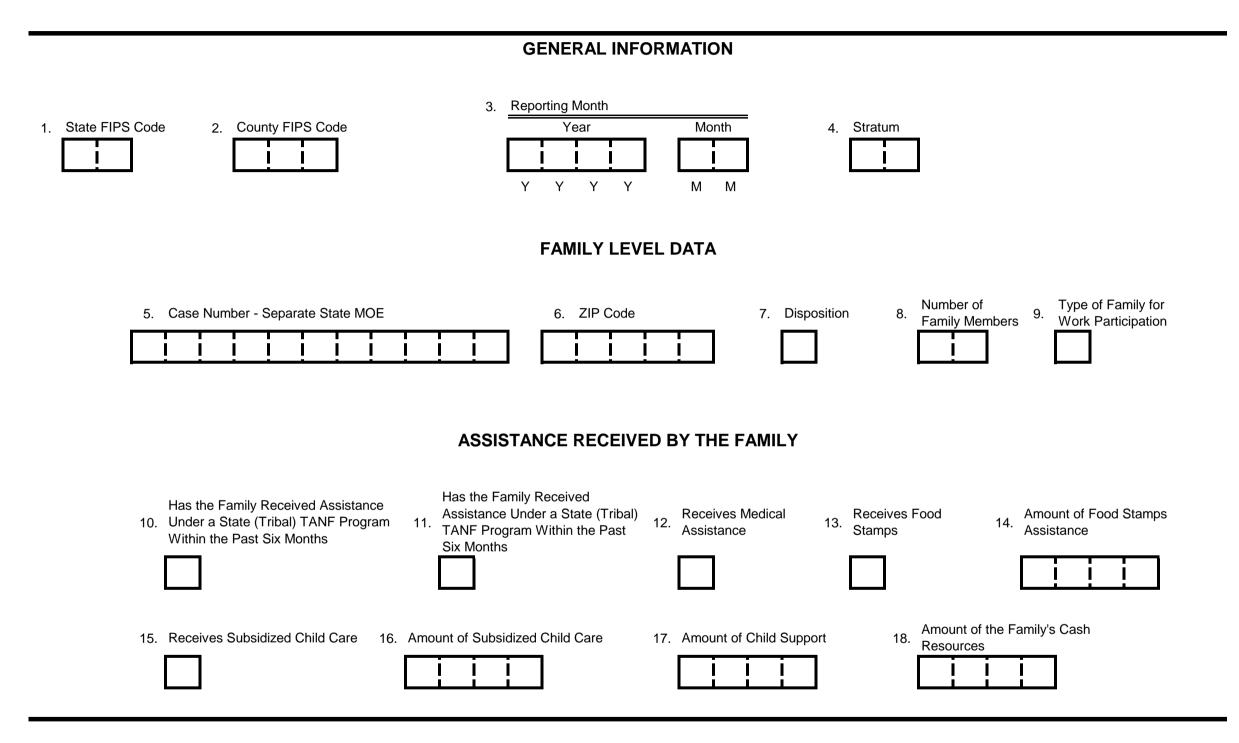
# SSP MOE DATA REPORT - SECTION 1 DISAGGREGATED DATA COLLECTION FOR FAMILIES RECEIVING ASSISTANCE UNDER THE STATE SEPARATE PROGRAMS



## AMOUNT OF ASSISTANCE RECEIVED AND THE NUMBER OF MONTH THAT THE FAMILY HAS RECEIVED EACH TYPE OF ASSISTANCE UNDER STATE SEPARATE PROGRAMS

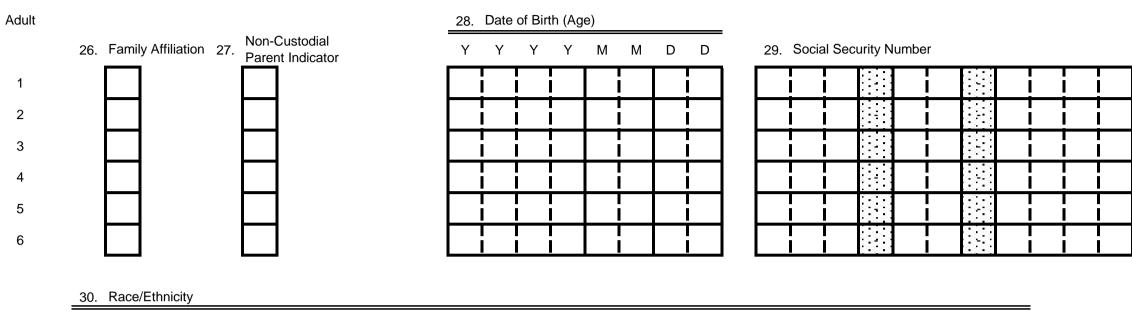
19. Cash and Cash Equivalent		
A. Amount B. Number of Months		
20. Child Care	21. Transportation	
A. Amount B. Number of Children C. Number of Covered C. Months	A. Amount	B. Number of Months
22. Transitional Services	23. Other Assistance	
A. Amount B. Number of Months	A. Amount	B. Number of Months

#### **REASON FOR AND AMOUNT OF REDUCTION IN ASSISTANCE**

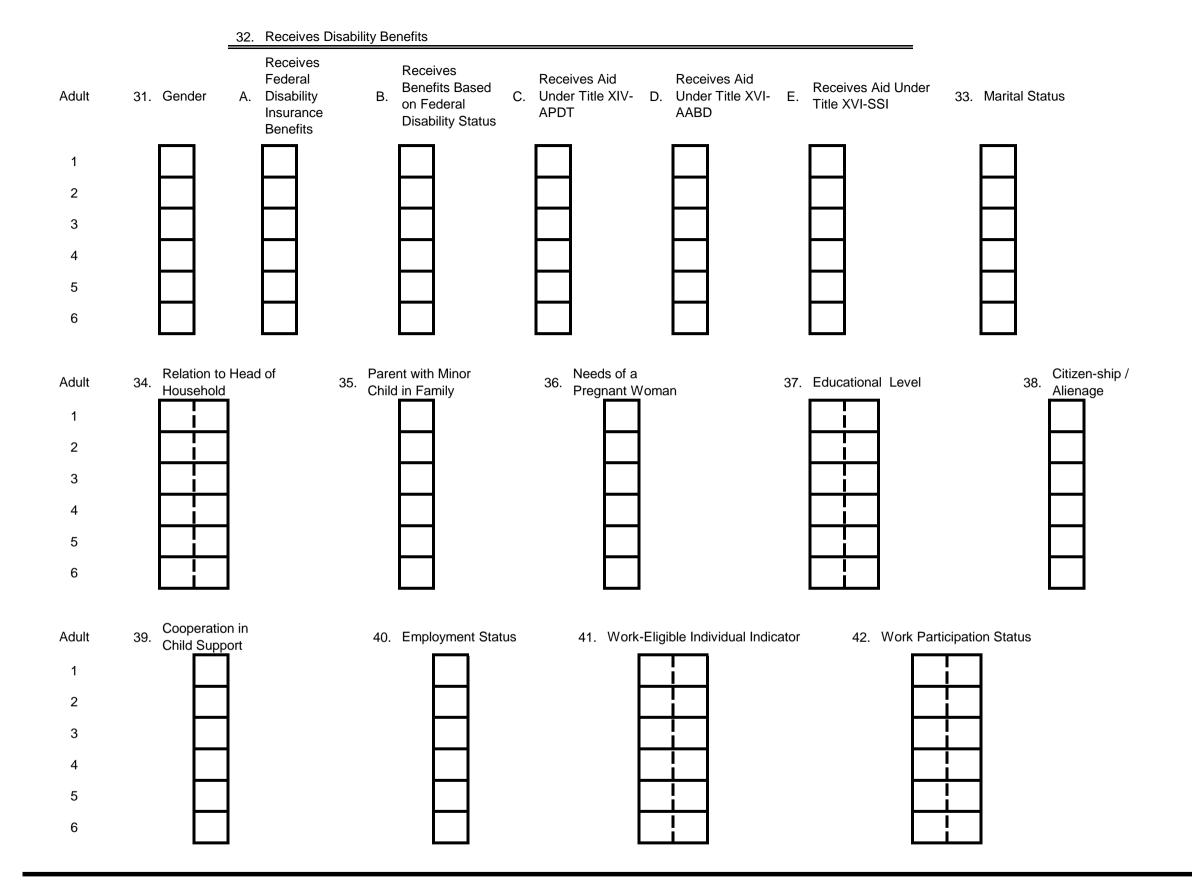
24. Reason for and Amount of Reduction In Assistance:

	A.:	Sanctions:	
	i.	Total Dollar Amount of Reduction Due to Sanctions	Work Requirements SanctionFamily Sanction for an Adult with No High 
		Recoupment of Prior	
	В.	Overpayment	C. Other: Total Dollar Amount of Reductions Due to Other i. Bassing Cap iii. Reduction Based on Length of Other, Non- iv. constion
			Reasons (excludes Sanctions and Recoupment)
25.	Waiv	ver Evaluation Experimental and Co	ontrol Group

## ADULT AND MINOR CHILD HEAD-OF-HOUSEHOLD CHARACTERISTICS

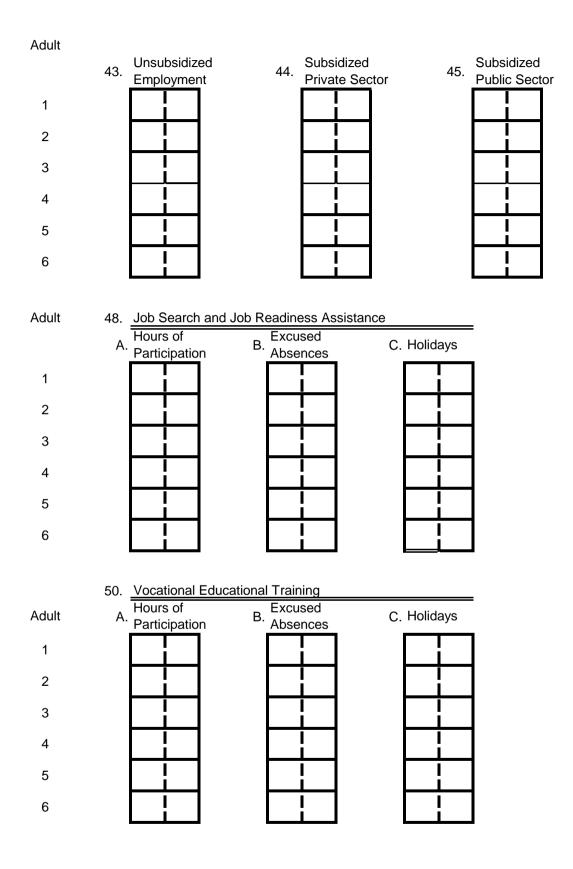


	Ethnicity	Race						
Adult	A. Hispanic or Latino	B. American Indian of C. Asian Alaska Native	D. Black or African American	E. Native Hawaiian or Pacific Islander F. White				
1								
2								
3								
4								
5								
6								



## ADULT WORK PARTICIPATION ACTIVITIES

Α.

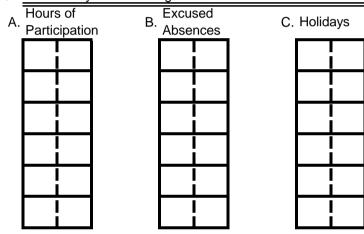


46. Work Experience

	xperieriee				
Hours of Participation		В.	Excu: Abse		

47. On-the-Job Training

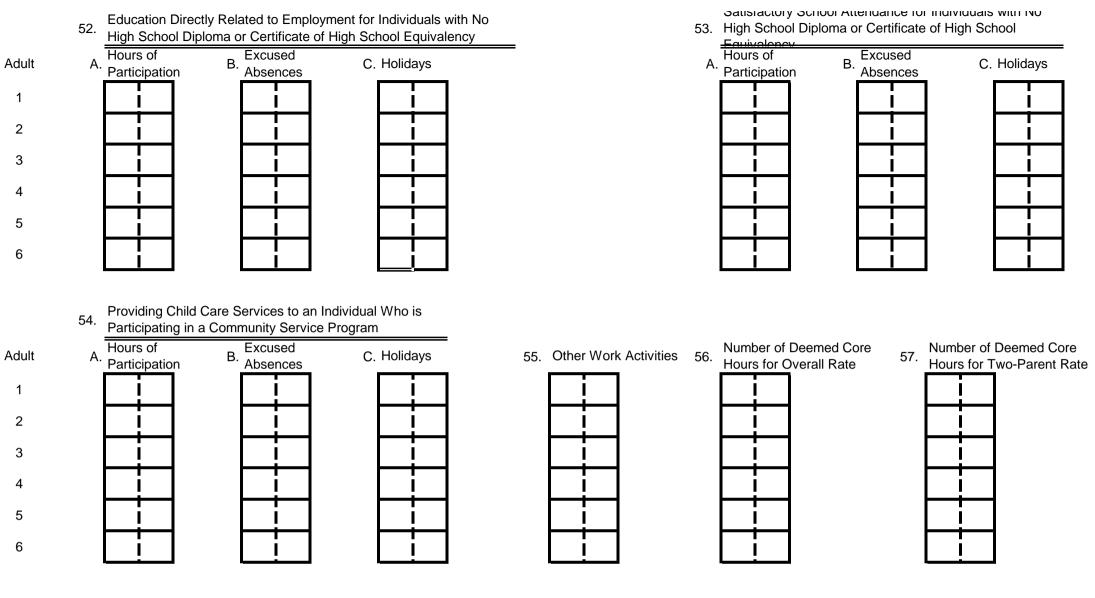
49. Community Service Programs



C. Holidays

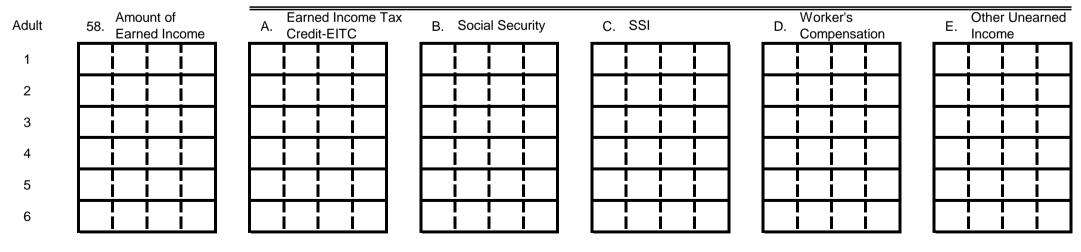
51. Job Skills Training Directly Related to Employment

A. Ho Pa	A. Participation		Excu: Abse	sed nces	C.	C. Holidays		



## AMOUNT OF INCOME, BY TYPE

59. Amount of Unearned Income



#### CHILD CHARACTERISTICS

